

COURSE OVERVIEW HE0002S5

Certified HAZOP Leader

Advanced Process Hazard Analysis (PHA) Methods & Leadership (HAZOP, What-if, FMEA)

Course Title

Certified HAZOP Leader: Advanced Process Hazard Analysis (PHA) Methods & Leadership (HAZOP, What-if, FMEA)

Course Date/Venue

April 06-10, 2025/Slaysel 02 Meeting Room, Movenpick Hotel & Resort Al Bida'a Kuwait, City of Kuwait

Course Reference

HE0002S5

Course Duration/Credits

Five days/3.0 CEUs/30 PDHs



Course Description



This practical and highly-interactive course includes various practical sessions and exercises. Theory learnt will be applied using our state-of-the-art simulators.

Old approaches to safe design in the process industry relied on the application of codes of practice and the design was usually based upon experience from specialists and operators in the industry. Such methods were able only to take into account problems and accidents that had already happened. With introduction of new technologies, unconventional design, complex plants and short operating experience, a proper PHA study is now a mandatory tool to identify potential hazards and operability problems.



PHA is a systematic multidisciplinary team study intended to identify and analyze the significance of potential process hazards and make initial recommendations for eliminating hazards, for reducing the consequences of potential accidents and for improving general facility safety.



PHA methods are used for new plants as well as for modifications to existing design. The methods have been developed primarily for the process industry and have been applied in great scale in the Oil and Gas sector. However, the PHA techniques are now applied with success for other industries such as offshore construction, power and water projects, space and military industries, and environment studies.

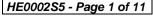




















This course is designed to provide the participants with the knowledge and group leadership skills to lead teams in effective Process Hazards Analysis (PHA) studies. The course is based on OSHA 29CFR Part 1910 Process Safety Management (PSM) regulations and was developed using instruction techniques and audio-visual materials specifically designed for engineers and supervisors. There is a focus on developing a practical understanding of what it takes to plan and lead a successful study and on practicing new skills. Participants will be provided with comprehensive training and resource materials.

Course Objectives

Upon successful completion of this course, each participant will be:-

- Get a certificate as a "Certified HAZOP Leader"
- Apply the methodology of the PHA review techniques in general and the HAZOP technique in particular based on the International Standard IEC 61882 and identify the role of the independent chairman and the HAZOP team
- Determine the minimum Engineering Documents and drawings required to complete a satisfactory HAZOP report and illustrate the structure and content of such Report
- Apply the HAZOP tool to process design of existing or new facilities including interface, start up and commissioning of a plant
- Assess the risk level/criticality associated with control loop/equipment failure and practice the major techniques for hazard identification
- List the responsibilities involved in the PHA leadership and the skills necessary for leading PHA studies
- Practice the various PHA techniques including What-If, HAZOP and FMEA using real life cases and use commercial software as useful tools in the facilitation of Process Hazards Analysis

Exclusive Smart Training Kit - H-STK®



Participants of this course will receive the exclusive "Haward Smart Training Kit" (**H-STK**®). The **H-STK**® consists of a comprehensive set of technical content which includes **electronic version** of the course materials conveniently saved in a **Tablet PC**.

Who Should Attend

This course provides an overview of all significant aspects and considerations of PHA for those who are involved in the management, engineering (design, process, chemical, facilities, instrumentation and control), operations and safety of process operations. Engineers, safety/environment personnel, plant operators, area managers, projects and maintenance personnel will benefit from the practical approach presented in this course.

Course Fee

US\$ 5,500 per Delegate + **VAT**. This rate includes H-STK® (Haward Smart Training Kit), buffet lunch, coffee/tea on arrival, morning & afternoon of each day











Course Certificate(s)

(1) Internationally recognized Competency Certificates and Plastic Wallet Cards will be issued to participants who completed a minimum of 80% of the total tuition hours and successfully passed the exam at the end of the course. Successful candidate will be certified as a "Certified HAZOP Leader". Certificates are valid for 5 years.

Recertification is FOC for a Lifetime.

Sample of Certificates

The following are samples of the certificates that will be awarded to course participants:-














(2) Official Transcript of Records will be provided to the successful delegates with the equivalent number of ANSI/IACET accredited Continuing Education Units (CEUs) earned during the course















Certificate Accreditations

Certificates are accredited by the following international accreditation organizations: -



British Accreditation Council (BAC)

Haward Technology is accredited by the **British Accreditation Council** for **Independent Further and Higher Education** as an **International Centre**. BAC is the British accrediting body responsible for setting standards within independent further and higher education sector in the UK and overseas. As a BAC-accredited international centre, Haward Technology meets all of the international higher education criteria and standards set by BAC.

• The International Accreditors for Continuing Education and Training (IACET - USA)

Haward Technology is an Authorized Training Provider by the International Accreditors for Continuing Education and Training (IACET), 2201 Cooperative Way, Suite 600, Herndon, VA 20171, USA. In obtaining this authority, Haward Technology has demonstrated that it complies with the **ANSI/IACET 2018-1 Standard** which is widely recognized as the standard of good practice internationally. As a result of our Authorized Provider membership status, Haward Technology is authorized to offer IACET CEUs for its programs that qualify under the **ANSI/IACET 2018-1 Standard**.

Haward Technology's courses meet the professional certification and continuing education requirements for participants seeking **Continuing Education Units** (CEUs) in accordance with the rules & regulations of the International Accreditors for Continuing Education & Training (IACET). IACET is an international authority that evaluates programs according to strict, research-based criteria and guidelines. The CEU is an internationally accepted uniform unit of measurement in qualified courses of continuing education.

Haward Technology Middle East will award **3.0 CEUs** (Continuing Education Units) or **30 PDHs** (Professional Development Hours) for participants who completed the total tuition hours of this program. One CEU is equivalent to ten Professional Development Hours (PDHs) or ten contact hours of the participation in and completion of Haward Technology programs. A permanent record of a participant's involvement and awarding of CEU will be maintained by Haward Technology. Haward Technology will provide a copy of the participant's CEU and PDH Transcript of Records upon request.







Course Instructor(s)

This course will be conducted by the following instructor(s). However, we have the right to change the course instructor(s) prior to the course date and inform participants accordingly:



Mr. Andrew Ladwig is a Senior Process & Mechanical Engineer with over 25 years of extensive experience within the Oil & Gas, Refinery, Petrochemical & Power industries. His expertise widely covers in the areas of Ammonia Manufacturing & Process Troubleshooting, Distillation Towers, Crude Oil Distillation, Fundamentals of Distillation for Engineers, Distillation Operation and Troubleshooting, Advanced Distillation Troubleshooting, Distillation Technology, Vacuum Distillation, Ammonia Storage & Loading Systems, Ammonia Plant Operation, Troubleshooting & Optimization, Ammonia Recovery, Ammonia Plant Safety, Hazard of Ammonia

Handling, Storage & Shipping, Operational Excellence in Ammonia Plants, Fertilizer Storage Management (Ammonia & Urea), Fertilizer Manufacturing Process Technology, Sulphur Recovery, Phenol Recovery & Extraction, Wax Sweating & Blending, Petrochemical & Fertilizer Plants, Nitrogen Fertilizer Production, Petroleum Industry Process Engineering, Refining Process & Petroleum Products, Refinery Planning & Economics, Safe Refinery Operations, Hydrotreating & Hydroprocessing, Separators in Oil & Gas Industry, Gas Testing & Energy Isolations, Gas Liquor Separation, Industrial Liquid Mixing, Wax Bleachers, Extractors, Fractionation, Operation & Control of Distillation, Process of Crude ATM & Vacuum Distillation Unit, Water Purification, Water Transport & Distribution, Steam & Electricity, Flame Arrestors, Coal Processing, Environmental Emission Control, R&D of Wax Blending, Wax Molding/Slabbing, Industrial Drying, Principles, Selection & Design, Process Safety Design, Certified Process Plant Operations, Control & Troubleshooting, Operator Responsibilities, Storage Tanks Operations & Measurements, Tank Design, Construction, Inspection & Maintenance, Atmospheric Tanks, Process Plant Troubleshooting & Engineering Problem Solving, Process Plant Performance, Efficiency & Optimization, Continuous Improvement & Benchmarking, Process Troubleshooting Techniques, Oil & Gas Operation/Introduction to Surface Facilities, Pressure Vessel Operation, Plant & Equipment Integrity, Process Equipment Performance & Troubleshooting, Plant Startup & Shutdown, Startup & Shutdown the Plant While Handling Abnormal Conditions, Flare & Relief System, Process Gas Plant Start-up, Commissioning & Problem Solving, Process Liquid and Process Handling & Measuring Equipment. Further, he is also well-versed in Compressors & Turbines Operation, Maintenance & Troubleshooting, Heat Exchanger Overhaul & Testing Techniques, Balancing of Rotating Machinery (BRM), Pipe Stress Analysis, Valves & Actuators Technology, Inspect & Maintain Safeguarding Vent & Relief System, Certified Inspectors for Vehicle & Equipment, Optimizing Equipment Maintenance & Replacement Decisions, Certified Maintenance Planner (CMP), Certified Planning and Scheduling Professional (AACE-PSP), Material Cataloguing, Specifications, Handling & Storage, Steam Trap Design, Operation, Maintenance & Troubleshooting, Steam Trapping & Control, Column, Pump Technology, Pump Selection & Installation, Centrifugal Pumps Troubleshooting, Pumps Design, Selection & Operation, Pump & Exchangers, Troubleshooting & Design, Rotating Equipment Operation & Troubleshooting, Control & ESD System, Detailed Engineering Drawings, Codes & Standards, Budget Preparation, Allocation & Cost Control, Root Cause Analysis (RCA), Production Optimization, Permit to Work (PTW), Project Engineering, Data Analysis, Process Hazard Analysis (PHA), HAZOP Study, Sampling & Analysis, Training Analysis, Job Analysis Techniques, Storage & Handling of Toxic Chemicals & Hazardous Materials, Hazardous Material Classification & Storage/Disposal, Dangerous Goods, Environmental Management System (EMS), Supply Chain, Purchasing, Procurement, Logistics Management & Transport & Warehousing & Inventory, Risk Monitoring Authorized Gas Tester (AGT), Confined Space Entry (CSE), Personal Protective Equipment (PPE), Fire & Gas, First Aid and Occupational Health & Safety. During his career life, Mr. Ladwig has gained his practical experience through his various significant positions and dedication as the Mechanical Engineer, Project Engineer, Reliability & Maintenance Engineer,

and dedication as the Mechanical Engineer, Project Engineer, Reliability & Maintenance Engineer, Maintenance Support Engineer, Process Engineer, HSE Supervisor, Warehouse Manager, Quality Manager, Business Analyst, Senior Process Controller, Process Controller, Safety Officer, Mechanical Technician, Senior Lecturer and Senior Consultant/Trainer for various companies such as the Sasol Ltd., Sasol Wax, Sasol Synfuels, just to name a few.

Mr. Ladwig has a **Bachelor's** degree in **Chemical Engineering** and a **Diploma** in **Mechanical Engineering**. Further, he is a **Certified Instructor/Trainer**, a **Certified Internal Verifier/Assessor/Trainer** by the **Institute of Leadership & Management (ILM)** and has delivered various trainings, workshops, seminars, courses and conferences internationally.







Accommodation

Accommodation is not included in the course fees. However, any accommodation required can be arranged at the time of booking.

Training Methodology

All our Courses are including **Hands-on Practical Sessions** using equipment, State-of-the-Art Simulators, Drawings, Case Studies, Videos and Exercises. The courses include the following training methodologies as a percentage of the total tuition hours:-

30% Lectures
20% Practical Workshops & Work Presentations
30% Hands-on Practical Exercises & Case Studies
20% Simulators (Hardware & Software) & Videos

In an unlikely event, the course instructor may modify the above training methodology before or during the course for technical reasons.

Course Program

The following program is planned for this course. However, the course instructor(s) may modify this program before or during the course for technical reasons with no prior notice to participants. Nevertheless, the course objectives will always be met:

Day 1: Sunday, 06th of April 2025

Day I.	Sullay, 00 Ol April 2023
0730 - 0800	Registration & Coffee
0800 - 0815	Welcome & Introduction
0815 - 0830	PRE-TEST
0830 - 0930	PHA-HAZOP Leadership & Management Facilitation & Competency
0930 - 0945	Break
0945 - 1100	Secrets of Successful HAZOP Facilitating & Scribing Be Prepared • Anticipate Issues • Manage Expectations • Consider Pre- Populating • Stay Focused • Look Ahead • Clarify & Confirm • Adapt to Different Styles • Conclusion
1100 - 1230	Building Competency in Internal PHA/HAZOP Leaders Developing & Maintaining Organization ● Developing, Measuring & Maintaining Individual Competency ● Content & Goal of Each Training Module and Follow-on Coaching
1230 - 1245	Break
1245 - 1420	Building Competency in Internal PHA/HAZOP Leaders (cont'd) Case Studies – Examples of Results Achieved on Building PHA/HAZOP Competency • Acronyms Used • Minimum PHA Leadership Competency Requirements within PII
1420 - 1430	Recap Using this Course Overview, the Instructor(s) will Brief Participants about the Topics that were Discussed Today and Advise Them of the Topics to be Discussed Tomorrow
1430	Lunch & End of Day One

Day 2: Monday, 07th of April 2025

Day Z.	monday, or or April 2020
	PHA-HAZOP Leadership & Management, Leadership Principles &
0730 - 0930	Management
	HAZOP Leadership Principles
0930 - 0945	Break











0945 – 1100	PHA-HAZOP Leadership & Management, Leadership Principles &		
	Management (cont'd)		
	HAZOP Management		
1100 1220	PHA-HAZOP Study Preparations		
	What is Hazard • What is Risk? • Likelihood of Occurrence (Qualitative &		
1100 – 1230	Quantitative) • Severity Definitions (Qualitative) • Process Hazard Analysis •		
	Hazard Reduction Techniques • Risk Assessment Options		
1230 – 1245	Break		
	PHA-HAZOP Study Preparations (cont'd)		
1045 1015	8 Steps for Risk Management • Layers of Protection • Triggers for Early		
1245 – 1315	Management Risk Review • Information Required for Early Reviews • Prepare		
	for the Review • More Detailed List of Desired Information • Detailed List		
	Fundamentals of Risk Assessment		
1215 1420	Hazard Classification & Control • PSM Summary • Risk Management • What		
1315 – 1420	Do we mean by "Risk"? • As Low as Reasonably Practicable (ALARP) • Risk		
	Concepts • Risk Significance • 100% Safe?		
1420 – 1430	Recap		
	Using this Course Overview, the Instructor(s) will Brief Participants about the		
	Topics that were Discussed Today and Advise Them of the Topics to be Discussed		
	Tomorrow		
1430	Lunch & End of Day Two		

Day 3: Tuesday, 08th of April 2025

Day 3:	Tuesday, 08 th of April 2025
0730 - 0930	Risk Assessment Process Risk Assessment • When/Why do Risk Assessment? • The Basic Steps of a PRA • The Basic Steps of a QRA • Frequency Analysis • The Fault Tree, The Event, & the Event Tree • Fault Tree Analysis • Sample Event Tree • Sources of Data
0930 - 0945	Break
0945 – 1045	Relative vs. Absolute • The Basic Steps of A QRA • Risk Measure • Fatal Accident Rate • Common FAR Figures (UK) • Safety Layer of Protection Analysis • Risk Acceptability Template • Safety Integrity Level • Risk Analysis • Risk Assessment • Fault & Event Trees • Examples of Risk Measures • A Multimedia, Multiple Pathway Exposure Model • HIRA Procedure • Risk Management Without or With Numbers • Risk Management Without Numbers • As Low as Reasonably Practicable • Meaning of ALARP • Definition of ALARP • Levels of Risk & ALARP • Risk Matrix • Risk Significance • Risk Calculator-Easy Program • Risk Acceptance Graph • Hazard Effects Management Process (HEMP) • Bow Tie • The Swiss Cheese Model of Accident Causation (Reason) • Safety Management Based on the Reason Model • Safety Management Cycle • The Basic Steps of a QRA • Acceptability of Risk • Risk Mitigation
1045 - 1115	HAZID (Hazard Identification) Introduction-HAZID (Hazard Identification) ● The Basic Steps of a PHA ● The Basic Steps of a QRA
1115 - 1230	Consequence Analysis The Basic Steps of QRA ◆ Consequence Analysis Process ◆ Consequence Analysis Involves Estimating ◆ Computer Models ◆ The Basic Steps of a PHA ◆ HAZID Requirements ◆ HAZID Approach ◆ Consultation
1230 – 1245	Break







1245 – 1420	Conducting the HAZID HAZID Team Selection • HAZID Study Team • HAZID Team Planning • Conducting the HAZID - Consider the Past, Present & Future • Conducting the HAZID - HAZID Process • HAZID Techniques • Checklists	
1420 – 1430	Recap Using this Course Overview, the Instructor(s) will Brief Participants about the Topics that were Discussed Today and Advise Them of the Topics to be Discussed Tomorrow	
1430	Lunch & End of Day Three	

Day 4:	Wednesday, 09 th of April 2025		
0730 – 0800	Conducting the HAZID (cont'd) Brainstorm • What if • HAZOP • Task Analysis • Fault Tree Analysis • Review & Revision • Sources of Additional Information		
0800 - 0945	The PHA-HAZOP Study Team The PHA Team ◆ Selection of the Team ◆ Guidance for PHA Leaders		
0945 - 1000	Break		
1000 – 1100	The HAZOP Study Origins and Guidance of HAZOP • Purpose of HAZOP • HAZOP Methodology • Most Important Source for study: P & ID Diagram • Example of Line by Line Study • Objectives of HAZOP Studies • Four Basic Steps for HAZOP Studies • A HAZOP Study has 5 Steps • HAZOP Study Procedures • Principle of the HAZOP Examination Phase • Basic Guidewords • Derived Guide Word for Deviations • Examination Phase of HAZOP Study • Choosing the Parts/Nodes for Study • Choosing the "Parts" for Study		
1100 - 1230	The HAZOP Study (cont'd) Concept of Change Paths • Change Path Concepts • Choosing the Parts/Nodes: Guidelines • Deviations Applied to the Change Path • Change Path Example for Assembly Task • Parts & Elements • Examples of Elements in a Part • Getting Started: Choosing the Parts & the Elements • Creating Deviations • Line by Line Study • Creating Deviations: Guideword/Element Matrix Example • Elements First Examination Procedure • Guideword First Examination Procedure • HAZOP Procedure		
1230 – 1245	Break		
1245 - 1300	Video: HAZOP		
1300 – 1330	Developing of Specific Guidewords & Deviations Process Description ● Logical Steps in the Processing of Each Deviations		
1330 – 1420	Identify Causes, Consequences & Actions for Deviations Process Description ● Examples of Deviation Test ● Complete the Followin HAZOP Worksheet ● Examples of Element First Examination Method Worksheet Formats ● Causes of Deviations ● Evaluating EUC Risks ● Example a Safeguard in Place: Boiler Drum Level ● Example of a Safeguard in Place Definitions ● Worksheet Example for Drum Level Hazard Recommendation/Actions ● Documenting the HAZOP ● Conclusions ● Point to Note for the Examination Work ● What is HAZOP? ● When to Perform HAZOP? ● HAZOP Background ● Standards & Guidelines ● Types of HAZOP		
1420 – 1430	Recap Using this Course Overview, the Instructor(s) will Brief Participants about the Topics that were Discussed Today and Advise Them of the Topics to be Discussed Tomorrow		
1430	Lunch & End of Day Four		











Day 5:	Thursday	10 th of April 2025
Dav J.	i iiui suav.	IU UI ADIII 2023

Day 5:	Thursday, 10" of April 2025
	HAZOP Team & Meetings
0730 – 0800	Team Members & Responsibilities ● Team Members ● How to Be a Good HAZOP
	Participant ● HAZOP Meeting ● HAZOP Recording
	Process HAZOP
0800 - 0930	Prerequisites • HAZOP Procedure • Modes of Operation • Process HAZOP
	Worksheet • Worksheet Entries
0930 - 0945	Break
	Process Parameters
0945 - 1100	Examples of Process Parameters • Guidewords • Additional Guidewords •
	Guideword + Parameter
	Procedure HAZOP
1100 – 1200	What is a Procedure HAZOP? • Procedure • Guidewords • Alternative
	Guidewords
1200 1220	Reporting & Review
1200 – 1230	Report Contents • Review Meetings
1230 – 1245	Break
1245 1200	Conclusions
1245 – 1300	HAZOP Results • Advantages • Success Factors • Pitfalls and Objections
1300 – 1315	Course Conclusion
	Using this Course Overview, the Instructor(s) will Brief Participants about the
	Course Topics that were Covered During the Course
1315 – 1415	COMPETENCY EXAM
1415 – 1430	Presentation of Course Certificates
1430	Lunch & End of Course

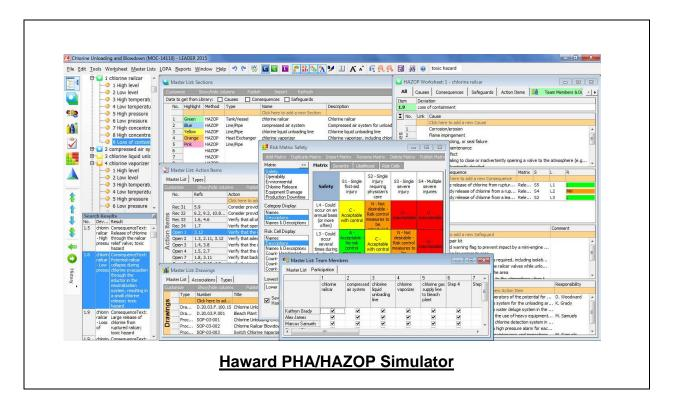






Simulator (Hands-on Practical Sessions)

Practical sessions will be organized during the course for delegates to practice the theory learnt. Delegates will be provided with an opportunity to carryout various exercises using our state-of-the-art Haward PHA/HAZOP Software.



Course Coordinator

Mari Nakintu, Tel: +971 2 30 91 714, Email: mari1@haward.org

